

Whole School Behaviour & Discipline Policy

Introduction

This document is a statement of the aims and strategies for ensuring positive behaviour within the school.

An effective discipline policy is one that seeks to lead children towards high selfesteem and self-discipline. Consequently, good discipline arises from good relationships and from setting expectations of good behaviour. We believe that self-esteem affects all thinking and behaviour and impacts on learning and performance. We aim to provide positive everyday experiences so that our children are more likely to reach their full potential.

The core beliefs of Bramley Park Academy are that:

- Behaviour can change and that every child can be successful.
- Praising and a system of rewards are more likely to change behaviour than blaming and punishing. Using a positive system of rewards will increase children's self-esteem and thus help them to achieve more
- Celebrating success helps children to achieve more.
- Being aware of each child's needs and their individual circumstances helps us to act in the fairest way. We always consider the safety of other children and minimise disruption while helping children acquire self-discipline

We always consider the safety of other children, and impact upon learning, while helping children acquire self-discipline.

• Reinforcing good behaviour helps our children feel good about themselves.

Rationale

At Bramley Park Academy we are committed to ensuring that the children in our care learn in a happy, secure and safe environment where mutual respect and understanding is fostered and developed in every lesson and throughout the school

This policy outlines the underlying philosophy, purpose, nature, organisation and management of pupil behaviour at Bramley Park Academy. It is a working document designed to enhance the development of positive relationships between children, adults working in school, parents and other members of the wider school community.

The policy is the result of consultation with pupils, parents, governors and staff. It reflects current practice within the school. Its fair and consistent implementation is the responsibility of all staff. Children have contributed to the behaviour policy through their involvement in the development of rules and consequences.

<u>Aims</u>

We are a caring community, whose values are built on mutual trust and respect. The school behaviour policy is therefore designed to support the way in which the members of the school can live and work together in a supportive way. It aims to promote an environment where all feel happy, safe and secure. We aim:

- To ensure that every member of the school community will feel valued and respected, and all persons will be treated fairly.
- To develop an ethos of mutual respect and understanding through a set of whole school rules that apply to everyone
- To have a clearly structured policy that is applied throughout the school in a consistent manner
- To deal with inappropriate behaviour quickly and efficiently
- To keep parents well informed about the behaviour of pupils
- To foster an atmosphere of mutual support with the implementation of the behaviour policy

Our behaviour policy is formulated around rewarding positive behaviour and discouraging inappropriate behaviour through a carefully planned rewards and consequences structure.

Expectations

At Bramley Park Academy we will:

- As adults, treat each other with respect at all times, therefore providing a positive role model for the children and each other.
- Support the way in which all members of this school community can live and work together in an environment that is happy, safe and secure and where effective learning can take place.
- Reward good behaviour.
- Provide encouragement and stimulation to all pupils.
- Treat all children fairly and apply this policy in a consistent way.
- Ensure that children are aware of the 3 school rules (linked to British Values) and that each class has its own classroom code. All classes will display the school rules in their classrooms for children and visitors to see.
- Record warnings and cosequences using class lists and CPOMS from warning 3 onwards. Behavioural patterns will be monitored on a hlf termly basis by the learning mentor.
- Teach, through the school curriculum, values and attitudes as well as knowledge and skills, in order to promote responsible behaviour, self-discipline and respect for self, others and the world around us.

Classroom Management

Classroom management and teaching methods have an important influence on children's behaviour. The classroom environment gives clear messages to the children about the extent to which they and their efforts are valued. Relationships between teacher and children, strategies for encouraging good behaviour, arrangements of furniture, access to resources and classroom displays all have a bearing on the way children behave.

Classrooms should be organised to develop independence and personal initiative. Furniture should be arranged to provide an environment conducive to on-task behaviour. Materials and resources should be arranged to aid accessibility and reduce uncertainty and disruption. Displays should help develop self-esteem through demonstrating the value of every individual's contribution, and overall the classroom should provide a welcoming environment.

Teaching methods should encourage enthusiasm and active participation for all. Lessons should aim to develop the skills, knowledge and understanding which will enable the children to work and play in co-operation with others. Praise should be used to encourage good behaviour as well as good work. **Detailed discussion of an individuals behaviours should be carried out in private.**

Golden Rules

- 1. Follow instructions
- 2. Keep hands, feet and objects to yourself.
- 3. Treat others with kindness and respect

1. 'Follow instructions' The

class can be taught to:

- stay in their seats unless permission is given to move,
- walk in the corridor, keeping to the left one behind the other using a silent voice
 - line up in the classroom one behind the other, using a silent voice
- talk to your partner using quiet voices etc.
- put up your hand/put your finger on your nose if you know the answer

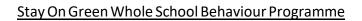
2.'Keep hands, feet and objects to yourself.'

The breaking of this rule can be minor or serve, staff will use their professional judgement to decide wether individual violations require warnings through the normal system or more immediate action.

3.'Treat others with kindness and respect '

Staff and pupils will always treat others how they would wish to be treated themselves. They will always try to use **positive language.** This class rule has a strong link to British Values (tolerance and respect for others of different faiths and beliefs).

Bramley Park Academy follow a positive behaviour model, specifically adapted for our school – Stay On Green (see below).





Bramley Park Academy

The main aim of adopting the staying on green system is to supervise the day to day management of behaviour. It is a visual aid that charts the school's reward and sanctions system and supports the school rules.


Overview:

The principle behind this system is:

- That all pupils have the opportunity to make positive choices about their behaviour and influence outcomes
- That teachers integrate a system within daily teaching in order to promote positive behaviour and effective behaviour management skills
- Pupils who regularly follow the rules are noticed and rewarded

The system allows for the following:

- A consistent approach that can be used by all staff that still links in with existing behaviour policy and reporting.
- Whole class and individual reward system
- 2 Least intrusive approaches are used to manage behaviour
- Packing of specific behaviours and routines





Negative choice

Positive Choices

2 Chart to be displayed in classroom with children's names stuck on it.

All pupils start on green

- Image: All pupils start on the Green (am and pm).
- If pupils make positive individual choices about their behaviour they move up the chart (bronze, silver, gold).
- If pupils make negative individual choices they move down the chart (blue, yellow, red)

Rewards - Individual

The following colours are positive

reinforcement:

- Green Merits to be stamped in merit cards.
- Bronze Stickers
- Silver Note home (with children).
- Gold Postcard home (via post).

In addition the following could also take place:

• Juice and biscuits with the Principal/Vice Principal Principal

special lunch time treat

- Featured in the newsletter.
- Half-termly green zone party in classes for pupils who always 'Stay On Green'.
- Pupils who are on Bronze ten or more times in a half term will receive a special certificate of acknowledgment in Celebration Assembly.
- Pupils who achieve Silver ten or more times in a half term will receive a special prize in school; this cold include a picnic on the park, or a special film viewing.
- For those lucky ones who get reward with Gold ten times or more in a half term, will get to go on another special activity *outside* of school; this could include bowling, a cinema trip, or even a good old McDonald's for lunch!

Consequences

- Teachers use least intrusive skills to redirect behaviour.
- At least one warning is **always** provided for pupils in between each stage.
- Teachers constantly help pupils make the right choices to move back to the green square and beyond.
- Children who get onto the blue, yellow or red zones three times or more in a half term, will miss 15 minutes of the green zone half termly party. Class teachers are to use their professional judgment/discretion to determine if time out can be reduced or increased for exceptional circumstances. No child should miss the entire of the green zone party. If staff are unsure, they are to seek further guidance from Kirsty Thorpe, Lynn Dove or a member of SLT.

<u>The staying on green system is a teaching tool. It needs to be explicitly referred to so that children</u> <u>can:</u>

- **Take opportunities to change their behaviour**
- Useverbalfeedbackandthevisualcueofthecardstomonitorandtracktheir own behaviour, and remind themselves of where they are and what they have to do.
- Realise that they are headed towards consequences and that they need to change their behaviour

The following colours are consequences:

Stayon Green	1 st warning (opportunity to be reminded of positive behaviour) (Recorded on behaviour log)
Blue	2 nd warning ('thinking zone' – time to reflect on behaviour and attempt to move back to Green) (Recorded on behaviour log)
Yellow	3 rd warning (sit away 10 minutes in class (Recorded on behaviour log and CPOMS)
	4 th warning (removed to another class for remainder of session, phase leader in the first instance, parallel classroom if the phase leader is unavailable) (Recorded on behaviour log

and CPOMS)

Red5th warning (sent to a member of Pastoral or SLT)
Possible exclusion due to poor behaviour.
(Recorded on behaviour log, CPOMS and spend 15
minutes in reflection at lunchtime for a Restorative
Conversation)

<u>Stages may be jumped, depending upon behaviours exhibited.</u> <u>Staff reserve the right to miss out</u> <u>any stage of the sanctions and go straight to their choice of sanction, depending on the</u> <u>serious ness of the incident and the age of the child.</u>

Please note:

Behaviour logs must be handed in weekly to the pastoral team so that information can be uploaded onto CPOMS.

Leadership Team involvement:

Pupil name is recorded in the Behaviour Book/File (which is kept in main office) when he/she receives a red card. If this happens 3 times in a half term the Principal/Vice Principal will meet with the parents/ carers. Once the pupil has returned to class they have a fresh start.

<u>Teachers make decisions on children being able to move back to green during the day. All</u> <u>children revert back to the green card at the start of each session (am and pm).</u>

Colour	Examples of behaviours	Consequences
Remain		1 st warning
on green		
Blue	-not listening	2 nd warning
	-distracting behaviours	
Yellow	-repetitive	3 rd warning
	negative	
	behaviours	
	-calling out	
	-misuse of equipment	
	-negative verbal comments	
	directed at others	
Yellow	-repetitive negative	4 th warning
	behaviours	
	-swearing/cursing directed	
	at peer or adult	
	-verbal taunting or bullying	

Red	-repetitive negative	Leadership team involvement:
	behaviours	Pupil name is recorded in behaviour book/file
	all of the above	If this happens 3 times in a half term the
	-physical or verbal aggression	Principal/Vice Principalwillmeetwiththe
	towards peer or adult	parents/carers with class teacher and other staff
		involved. Once pupil has returned to class they
	If a serious incident occurs,	have a fresh start.
	or in cases of extreme	
	behaviour or if the reis no	
	responses to all our previous	
	strategies children may be	
	put on:	
	1. Internal exclusion	
	2. Excluded from school by a	
	member of the Leadership	
	Team, in line with	
	Exclusion Guidelines.	

A parent leaflet of the above can be found in Appendix 1.

Warning 1

Action Taken

If the child chooses to ignore your instruction then issue a warning and record the warning on the paper class list (Appendix 3).

Warning 2

- Repetition of above following warning
- Any behaviour which is more disruptive/or has been taught a few times e.g. name calling, arguing etc.

Action Taken

Warning 2 recorded on paper class list. The child then spends 5 minutes working on his/her own within the classroom

Warning 3

Repetition of any of the above

Action Taken:

Warning 3 recorded on paper class list and added to CPOMS by class teacher/HLTA responsible for class at that time. The child sits on his/her own to complete their work for the remainder of the session

Warning 4

Persistently ignoring instructions given

More serious incidents – hurting other children, direct rudeness to staff **Action Taken**:

Warning 4 recorded on class list added to CPOMS by class teacher/HLTA responsible for class at that time.. The child gets sent to another class for the remainder of the session. KS1 miss 10 minutes playtime KS2 15 minutes reflection time at lunch...

(If this is at the end of the day, then the children will be sent to Vice Principal/Assistant Principal.

Warning 5

Persistent use of not following instructions Swearing at staff/or serious incidents towards other children – e.g. fighting

Action Taken:

Record on class list as warning 5 and added to CPOMS by class teacher/HLTA responsible for class at that time.

Phone call home made by the person responsible for giving out the final warning with child present. KS2 pupils serve 15 minutes reflection time at lunchtime. KS1 pupils miss morning playtime. Child to be sent to SLT for the remainder of the session.

Please note pupils can "jump" to any stage of warnings if their behaviour merits this. Pupils with specific needs may have Individual Behaviour Plans which can run alongside this system. Dinner and Playtime behaviour

• Golden rules still apply and are refered to after any issue • Warning 1 – Pupils have rule broken highlighted and told they have 1 dinner time warning

- Warning 2 Pupils again have rule broken made clear and have 5 minute reflection time stood with a member of staff.
- Warning 3 As above with a further 10 minutes reflection time.
- Warning 4 Rule reminders, pupil stays with member of staff for remainder of playtime.
- Warning 5 Pupil sent to a SLT member parents contacted, SLT member issues follow up sanctions.

Warning 3 onwards recorded on CPOMS by Family support manager/Learning mentor who will also regulalrly track and monitor patterns in behaviour As with the rules above pupils can jump to any stage if their behaviour requires this.

REFLECTION ROOM

The teacher on duty will discuss the pupils behaviour and their reasons for their sanctions. Pupils will complete, to the best of their ability and with staff support, a restorative slip (Appendix 1), which will be checked by the member of staff on duty and filed in the reflection room folder.

WARNINGS

Pupils who demonstrates poor or recurring poor behaviour will be placed on a behaviour report (Appendix 2).

Every time a child gets 5 warnings, a phone call will be made by the member of staff who issues the 5th warning.

Termly behaviour reports will analyse warnings for all pupils and action will be taken to address any issues raised for individuals or groups of pupils

If a child gets 5 warnings twice, then the parents will be invited to discuss behaviour with the headteacher.

These discussion will involve:

A reminder of school's rules A review of the pupils CPOMS data A discussion with the class teacher Agrreing future goals/rewards and sanctions

Next Steps:

Meeting with SENCo to discuss IBP/further support. If behaviour doesn't improve: fixed term exclusions

Possible reasons for temporary fixed term exclusions

- Striking an adult with intent
- Serious damage to property
- Serious/sustained disruption to the good order of learning
- Breaking in to school plus the police/community police to be informed. Parents should attend meeting with child.

If there is a known reason why the child would be put at risk whilst excluded, then an emergency meeting between all involved parties (e.g. parents, child, outside agencies) will take place. A decision will then be made.

Rewards

We will reward positive behaviour through:

- Praise actively looking for positive behaviour being effusive in praising those pupils who are behaving well, rather than focussing on the negative
- Stickers and praise stamps etc
- Sending children to another member of staff for praise
- Executive Principal's Praise given to reward effort, achievement and attainment. Praise will be given and a Executive Principal sticker awarded
- 'The Golden Table' a weekly lunchtime activity held where one child per class [in receipt of the positive behaviour certificate] eats lunch with a member of the SLT at the Golden Table
- The Merit Card system: All children in the school will receive a merit card – merits will be rewarded for consistently positive behaviours.
 Class teachers will ensure that merits are distributed fairly and consistently
- The card system is organised as follows:
 20 merits earn a Bronze Award ; 40 merits earn a Silver Award and 60 merits earn a Gold Award. When a child receives their Gold Award, they will visit the head teacher for praise and a prize from the Gold Award box. Gold award recipients should be reported in the school newsletter
- Certificate of Achievement Awarded weekly by the class teacher and presented during a special weekly assembly [normally 2 per class per week]. The child's name will be recorded in the school newsletter and a star with their name is put on display in the foyer.
- Positive Behaviour Certificate awarded weekly for behaviour success in the classroom, presented in assembly and noted in school newsletter

- Lunchtime supervisors' awards An award will be presented in achievements assembly each week for a child in each key phase.
- Praise postcards sent directly to pupil's home address (postcards to be sent through school office).
- Each class has a book of raffle tickets which will be distributed to the children who are following the school rules and/or performing well in class. These tickets will then be collected and taken down to assembly on a weekly basis for a prize draw.

Behaviour and Discipline

All staff should follow the guidelines contained in the behaviour and discipline matrix as following:

Behaviour and Discipline Procedures

In every incident the unacceptable behaviour will be explained to the pupil and they will have the opportunity to explain their actions. The procedures listed will follow the core principles of being: **Clear, Calm, Caring and Consistent**

Please remember that these systems are designed to help create and maintain the best possible learning environment for all pupils in our school.

Appendix 1

At Bramley Park Academy, our behaviour system is called Stay on Green.

We use colours to help children understand the choices they are making, each colour representing a clearly defined set of behaviours.

Every class has a Stay on Green display. At the start of each session (morning and afternoon) all children begin with their name

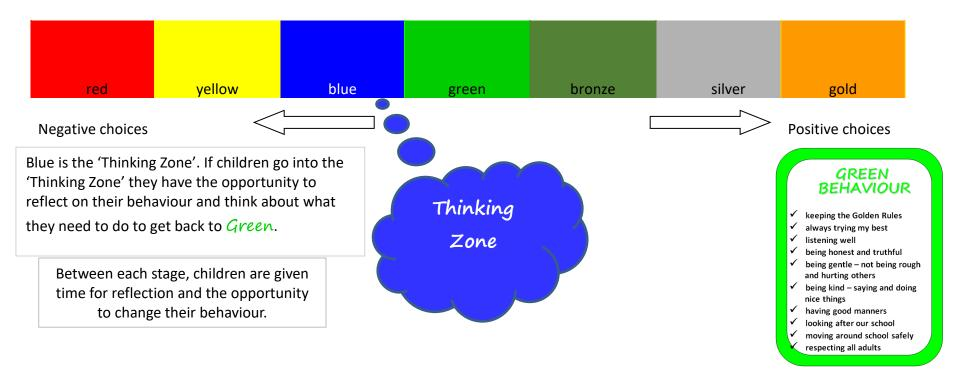
on the Green section.

Green means children are following the Golden Rules: following instructions, keeping hands, feet and objects to themselves and treating everyone with kindness, care and respect.

When children follow the Golden Rules they Stay on Green

If they consistently make positive choices about their behaviour they may move to bronze, silver or gold.

If children make poor or inappropriate behaviour choices they move to blue, yellow, or even red.



Rewards

Individual

The following colours show children that they are making the right choices:

Green: Merits for merit cards. If a pupil stays on Green for the duration of the half term, they will get to attend all of their class' green zone party as recognition for their efforts and to acknowledge that they always do what is expected of them.

Bronze: Bronze reward – stickers. Pupils who are on Bronze ten or more times in a half term will receive a special certificate of acknowledgment in Celebration Assembly.

Silver: Silver reward – note home to parents/carers from the class teacher. Pupils who achieve Silver ten or more times in a half term will receive a special prize in school; this cold include a picnic on the park, or a special film viewing.

Gold: Gold reward – post card sent home. For those lucky ones who get reward with Gold ten times or more in a half term, will get to go on another special activity *outside* of school; this could include bowling, a cinema trip, or even a good old McDonald's for lunch!

Children *Stay on Green* every day for the year will receive a special badge to keep as recognition for their achievements!

Consequences

All staff will support children to make good choices. Where poor choices are made, staff will encourage children to make better choices and acknowledge positive changes in attitude and behaviour as they occur.

The following colours are consequences:

Blue : Verbal reminders of how to Stay on Green.

Time in the 'Thinking Zone' to reflect on behaviour.

- Yellow : 10 minute time out from the class to continue with work, or sent to another classroom behaviour continues to disrupt the learning of others.
- Red : Removed from the classroom and sent to a member of pastoral or SLT for the remainder of the session. They will also be expected to complete 15 minutes restorative conversation in Reflection Room during lunchtime (15 minutes).

All consequences/warnings will be continued to be monitored by the pastoral team through weekly behaviour logs, and on our online monitoring system.



Working Together to

Stay on Green

at Bramley Park Academy



Appendix 2

Bramley Park Academy

Pupil Report for:

Date: 12th November – 16th November 2018





Friday								out of 7 Signed:
--------	--	--	--	--	--	--	--	---------------------